Office of the General Treasurer

FY 2019 Revised and FY 2020 Budgets

Staff Presentation April 3, 2019

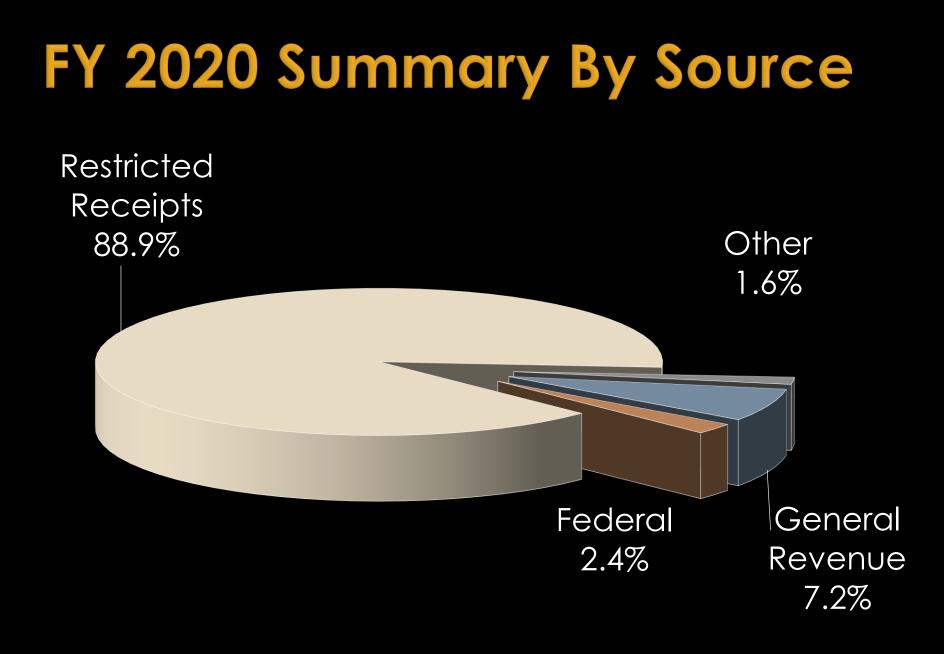
Summary By Program

	FY 2019 Enacted	FY 2019 Revised	FY 2020 Governor
General Treasury	\$3.6	\$3.5	\$3.6
Unclaimed Property	26.0	25.7	24.9
Retirement System	11.4	11.5	12.0
Crime Victim Comp.	2.1	1.7	1.7
Total	\$43.1	\$42.4	\$42.2

\$ in millions

Summary By Program

Change to Enacted	FY 2019 Gov. Rev.	FY 2020 Governor
Change to Enacted	GOV. KEV.	Govenior
General Treasury	\$(120,042)	\$(48,383)
Unclaimed Property	(349,212)	(1,117,251)
Retirement System	136593	608,993
Crime Victim Comp.	(372,105)	(347,554)
Total	\$(704,766)	\$(904,195)



Target Budget

- Budget Office provided a general revenue target of \$2.9 million
 - Current service adjustments of \$84,468
 - 5% reduction of \$141,320
 - Adjusted for certain exclusions
- No constrained budget submitted
- Governor's recommendation is \$0.1 million more than target

Centralized Services

- 2017 Assembly authorized establishment of internal service funds for centralized services
 - Information technology, capital asset management & maintenance, & human resources
- Costs previously budgeted in DOA
 - 2018 Assembly included costs in user agency budgets
 - Final FY 2018 & FY 2019 budget

Centralized Services

All Sources	FY 2019 Enacted	FY 2019 Revised	Chg to Enacted	FY 2020	Chg to Enacted
IT	\$180,476	\$212,968	\$32,492	\$212,968	\$32,492
Facilities	212,044	182,122	(29,922)	338,000	125,956
Total	\$392,520	\$395,090	\$2,570	\$550,968	\$158,448
IT - GR	\$178,255	\$210,747	\$32,492	\$210,747	\$32,492
Facilities - GR	53,581	31,710	(21,871)	31,710	(21,871)
Total GR	\$231,836	\$242,457	\$10,621	\$242,457	\$10,621

 Appears to be some disconnect w/ amounts showing as spent & budget expectation

 Charges to non-general revenue sources are not occurring to same extent

Statewide Savings Initiatives

- Governor distributes statewide general revenue savings enacted for FY 2019 in the Department of Administration
 - Prompt Payment \$0.4 million
 - Vendors voluntarily offer a discount if payments are received within an agreed upon date
 - Contracts \$3.0 million
 - Effort to reduce costs of certain commodities
 - Food, maintenance, office equipment, telecommunications
 - Insurance \$0.5 million
 - Reductions in policies for property & crime

Statewide Savings Initiatives

Initiative	FY 2019 Revised	FY 2020
Prompt Payment	\$(135)	\$(135)
Contract	(11,993)	(11,892)
Insurance	(2,466)	(2,448)
Total	\$(14,574)	\$(14,475)

 Non general revenue savings are not reflected

Staffing

Full-Time Equivalent Positions

Full-Time Positions	FTEs	Chg. To Enacted
Enacted Authorized	89.0	_
FY 2019 Gov. Rev.	89.0	_
FY 2020 Request	89.0	_
FY 2020 Governor	89.0	_
FY 2020 Funded FTE	84.8	(4.2)
Filled as of March 30	84.5	(4.5)
FY 2018 Average Filled	84.0	(5.0)

Staffing

FY 2020 Governor Recommendation				
	Office	Statewide		
Gross Salaries (in millions)	\$7.3	\$1,249.1		
Turnover (in millions)	(0.3)	(42.9)		
Turnover %	4.7%	3.4%		
Turnover FTE	4.2	529.0		
FY 2020 FTE recommended	89.0	15,413.1		
Funded FTE	84.8	14,884.1		
Filled as of March 30	84.5	14,131.4		
Funded but not filled	0.3	752.7		

Crime Victim Compensation

- Criminal Injuries Compensation Act of 1996 enables state to compensate innocent victims of violent crimes for certain expenses
 - Medical, dental and hospital expenses
 - Mental health counseling expenses
 - Funeral and burial expenses
 - Relocation expenses
 - Loss of earnings (victim only)
 - Loss of support (dependents of homicide victim)

Crime Victim Compensation

Offense Charged	Fine
Felony w/ max penalty of 5 or more years	Greater of \$150 or 15% of fine
Felony w/ max penalty < 5 years	Greater of \$90 or 15% of fine
Misdemeanor	Greater of \$30 or 15% of fine

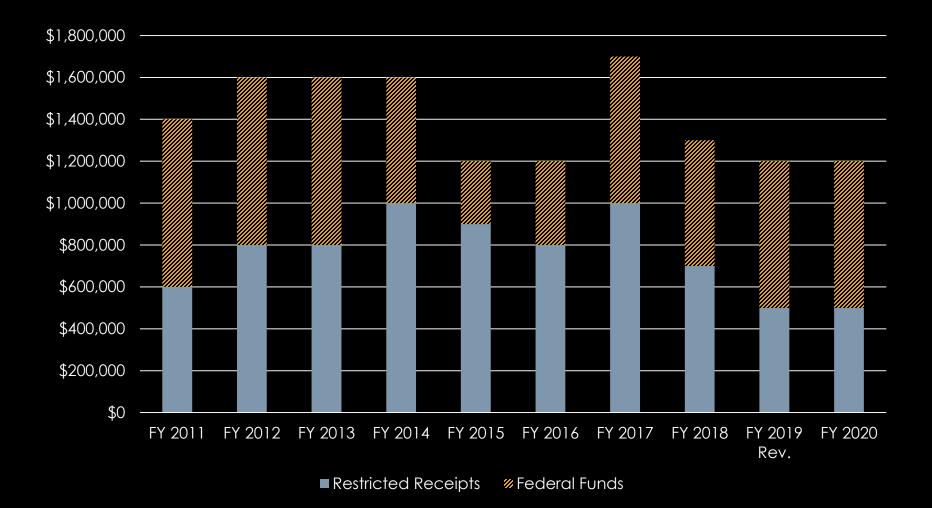
Amounts unchanged since 1996
Multiple counts may be capped at 2

Crime Victim Funding

Restricted Receipts

- Court fees
- Federal Funds
 - 60% match of claims paid by state
- General Revenues
 - \$2.2 million in FY 2000 through FY 2002
 - \$0.5 million in FY 2003; None for regular claims since
 - \$0.5 million for Station Fire in FY 2005

Crime Victim Claims



Recent Legislative Changes

- 2011 Assembly heard in Finance
 - Added burial, crime scene clean up
 - Added claim limit of \$25,000
- 2013 Assembly heard in Judiciary
 - Added relocation costs with \$2,500 limit
- 2016 Assembly heard in Judiciary
 - Increased limit on burial
 - \$8,000 to \$10,000
 - Increased max award for relocation
 - \$2,500 to \$5,000

Crime Victim Funding

- Receipts began declining in FY 2013
 - As restricted receipts decrease, so do federal funds
- Large increase in claims in FY 2017
 - Office began implementing changes in FY 2018 about how relocation claims are handled
 - Limiting rent reimbursements to market rates

	Claims	Avg. Claim	Total Claims	Avg. Claim Chg to Prior Year
FY 2015	552	\$2,199	\$1,213,604	-16.2%
FY 2016	572	\$2,046	\$1,170,203	-6.9%
FY 2017	608	\$2,778	\$1,689,202	35.8%
FY 2018	530	\$2,554	\$1,353,453	-8.1%

Crime Victim Compensation

- Request for additional general revenues based on declining receipts
- In October, Office awarded \$0.3 million federal grant
- Governor's recommendation uses the grant over 2 years

General Revenue Request

FY 2019 Enacted	\$0.3
FY 2019 Rev. Req.	\$0.7
FY 2019 Gov. Rev.	\$0.4
FY 2020 Request	\$0.7
FY 2020 Governor	\$0.4

\$ in millions

Crime Victim Compensation

	Federal Funds	Restricted Receipts
FY 2019 Enacted	\$0.8	\$1.0
FY 2019 Revised Request	\$0.6	\$0.5
FY 2019 Governor Revised	\$0.7	\$0.6
FY 2019 Anticipated	\$0.7	\$0.5
Chg to Gov Rev	\$ -	\$(0 .1)
FY 2020 Request	\$0.6	\$0.5
FY 2020 Governor	\$0.7	\$0.6
FY 2020 Anticipated	\$0.7	\$0.5
2- Year Chg to Gov	\$ -	\$(0.2)

\$ in millions

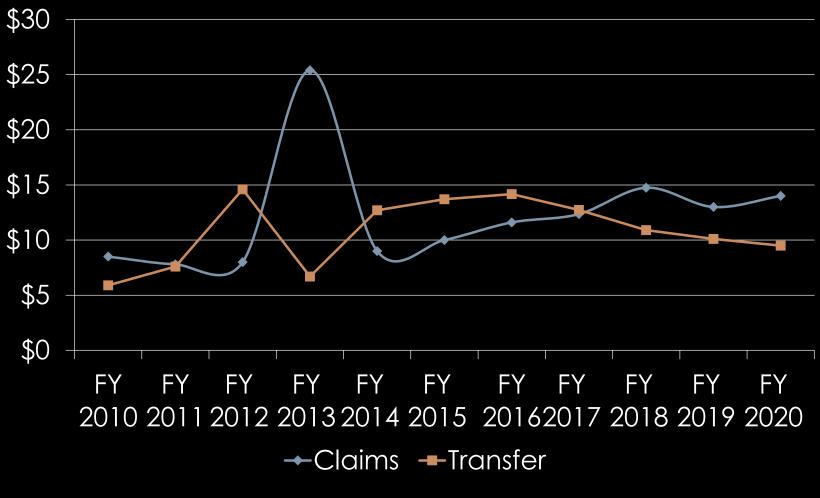
Unclaimed Property

- Holders of unclaimed property file it with the Treasurer, who attempts to find owners
- Amount remaining after expenses and returns to owners are transferred to state general revenues
 - A portion is set aside in case people claim money before the new revenues come in

Unclaimed Property

- Transfer to the General Fund
 - \$9.7 million for FY 2019
 - Adopted transfer was \$10.1 million
 - \$8.8 million for FY 2020
 - Adopted transfer was \$9.5 million
- Claims Payments
 - \$14.3 million for FY 2019 and FY 2020
- Will be updated in May

Unclaimed Property



FY 2019 and FY 2020 are November REC

Retirement System

- Administrative costs are funded from 0.175% of average total investments
 - \$11.5 million for FY 2019; \$12.0 million for FY 2020
 - \$0.5 million more than enacted for FY 2020
 - Experience Study
 - Computer System
 - Personnel

Experience Study

- \$76,000 for System experience study
 - Every 3 years to evaluate appropriateness of assumptions
 - Mortality, years of service, investment returns
 - System experience, population, general economic data
 - Changes incorporated in future valuations that determine rate required to support pension system

Retirement Computer System

- Major overhaul of membership database
 \$2.5 million for FY 2020
 - Additional \$50,000 in FY 2019 for validation project

ltem	FY 2020 Cost
Data Validation	\$200,000
System Enhancements	150,000
Quality Review & Contract Management	75,000
Payment of Contract Holdback	350,000
Annual Service Agreement	1,700,000
Total	\$2,475,000

Retirement System Personnel

\$6.5 million for 43.0 positions for FY 2020

- \$0.4 million more than enacted
 - \$20,000 in overtime for data validation project
 - \$0.1 million to restore enacted turnover
 - \$0.1 million for current service adjustments
 - Does not include statewide benefit savings
- \$0.1 million more for FY 2019
 - Mostly to restore turnover savings
 - Does not include statewide benefit savings

Salaries and Benefits

- \$3.9 million for the remaining positions for FY 2020
 - \$0.1 million more than enacted; \$2,660 less from general revenues
 - Current service adjustments
 - Revisions to cost allocations
 - Turnover savings
 - Statewide benefit adjustments
 - Savings from non-general revenue sources not taken

CollegeBound Saver

- 2015 Assembly transferred administrative responsibility for state's tuition savings program from HEAA Investments managed by Fund manager New manager as of July 12, 2016 Name change from CollegeBoundfund State Investment Commission responsible
 - for oversight & plan selection
- Fees support program & state scholarship programs

CollegeBound Saver

FY 2020 - \$0.4 million

- \$34,706 more than enacted
- \$0.3 million to support 2.0 FTE & cost allocations of 1.7 other positions

 Program administrator & Associate director
 Office of Postsecondary Commissioner runs 2 programs funded in whole or in part by CollegeBound Saver fees

- Dual Enrollment \$2.3 million
- Last Dollar Scholarship \$2.5 million

Office of Debt Management

2016 Assembly funded new Office

- Monitor/manage process by which governmental units issue/manage public debt
 FY 2020: \$0.4 million from general revenues
 - \$40,107 less than enacted
 - \$0.2 million for 1.9 positions
- \$56,000 for next bi-annual debt affordability study in FY 2019
 - Last study issued May 3, 2017
 - State, quasi, and municipal debt

Cash Reconciliation Software

- Implementation of automated reconciliation software
- Based on FY 2016 & FY 2017 audit report finding that certain duties are not sufficiently segregated resulting in control deficiencies
 \$34,000 in FY 2019 and FY 2020
 - Ten licenses \$22,000
 - Annual license fee & tech support \$12,000

Annual Reporting Requirements

- 2013 Assembly enacted legislation requiring OMB to prepare, review and inventory all reports filed with Assembly
 - Report to be presented to Assembly as part of budget submission annually
- Office is required to submit 14 reports
 - Currently submitting all 14

Office of the General Treasurer

FY 2019 Revised and FY 2020 Budgets

Staff Presentation April 3, 2019